

# **UNION CE RANGE**

### Fixed Size 3 Rack & Pinion Door Closer

Introducing the new CE3F fixed size 3 rack and pinion door closer. The only door closer in its class to be CE Marked in all 3 positions for timber and metal fire doors.



#### **APPLICATION:**

- **10 year guarantee** remarkably robust yet provides incredible value for money.
- **Everything included** supplied with all components required to install safely in all three mounting positions.
- Easy to install:
  - Quick and easy fitting process with specific template for each mounting position, to prevent mistakes.
  - Uses same footprint and fixing dimensions as most popular UK door designs – can be easily retro fitted with minimum effect.
  - Non-handed design which provides flexibility reducing the amount of parts stocked.
- **Easy to adjust** adjustable arm allows the CE3F to be easily installed and adjusted in multiple applications.
- Easy to set up side mounted door speed and latch controls for convenient access allowing easy and accurate set up of the door opening and closing.
- Individual installation videos available.



#### **SPECIFICATION:**

- Fixed size 3 rack and pinion door closer. Maximum door width 950mm EN size 3.
- 130° maximum angle of opening (controlled closing).
- Adjustable closing speed from 130° open to 15° open.
- Adjustable latch action for final 15°.
- Adjustable arm set for regular, transom and parallel arm installation.
- Additional bracket included for parallel arm mounting.

#### **FINISH:**

 Silver finish, which allows it to blend in with any application where other traditional door closers are installed.

#### **STANDARDS:**

- CE Marked to EN 1154 in all 3 mounting positions. 383113
- Fire rated for timber (FD120) and metal (FD240) fire doors
- Certifire approved.



Product	Code	
Fixed Size 3 Rack & Pinion Door Closer	UNJ-CE3F-SIL	





CE MARKED IN ALL 3 POSITIONS FOR TIMBER AND META

F IRE DOORS

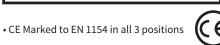
## **UNION CE RANGE**

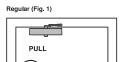
### Fixed Size 3 Rack & Pinion Door Closer

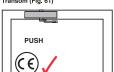
• Fixed size 3 rack and pinion door closer.

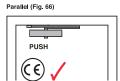
EN 1154 Size	Max Door Width	Max Door Weight
1	750mm	20kg
2	850mm	40kg
3	950mm	60kg
4	1100mm	80kg
5	1250mm	100kg
6	1400mm	120kg

Maximum door width 950mm EN Size 3









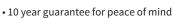








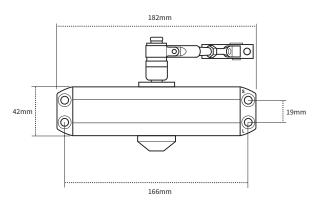
(C E)

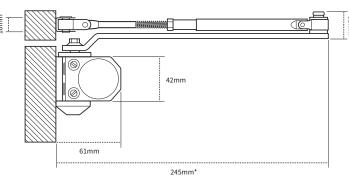




- 130° maximum angle of opening (controlled closing)
- Adjustable closing speed from 130° open to 15° open
- Adjustable latch action for final 15°
- Adjustable arm set for regular, transom and parallel arm installation
- Additional bracket included for parallel arm mounting







\*Projection will vary as frame depth changes from flush frame shown